


Installation Guide

How to apply Molycote G 4500 grease for ICM motor operated valves

Remove the O-ring on the ICM adapter with your fingers. Do not use any tool because it could damage the O-ring.



O-ring



For ICM in service


If there is any ice or moisture present, it must be removed prior to applying the grease. The ice can be melted with an electric heater or hair dryer.



Apply the molycote G4500 grease (supplied with ICAD) to the O-ring grove on the ICM adapter and O-ring. Then install the greased O-ring into the groove on the ICM adapter as shown in the picture.



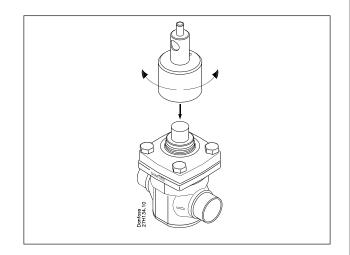
Apply another layer of grease over the O-ring as shown in the picture.





Close ICM by turning the multi-function tool counter-clockwise, until it cannot be tightened further.

Open ICM by turning the multi-function tool appox. 1 turn clockwise.



Install the ICAD actuator on the ICM adapter making sure it is pushed completely down. Fasten the set screws using a 2.5 mm hexagon key



For ICAD already electrical connected to control system.
Program ICAD to manual mode. (i01=2).

Install the ICAD actuator on the ICM adapter making sure it is pushed completely down. Fasten the set screws using a 2.5 mm hexagon key.

Program ICAD to calibrate to the actual ICM valve - i10 (password) and i26 (selection of ICM size).

Await calibration to finish.

Return ICAD to normal operation. (i01=1)



Danfoss A/S

Climate Solutions • danfoss.com • +45 7488 2222

Any information, including, but not limited to information on selection of product, its application or use, product design, weight, dimensions, capacity or any other technical data in product manuals, catalogues descriptions, advertisements, etc. and whether made available in writing, orally, electronically, online or via download, shall be considered informative, and is only binding if and to the extent, explicit reference is made in a quotation or order confirmation. Danfoss cannot accept any responsibility for possible errors in catalogues, brochures, videos and other material. Danfoss reserves the right to alter its products without notice. This also applies to products ordered but not delivered provided that such alterations can be made without changes to form, fit or function of the product.

All trademarks in this material are property of Danfoss A/S or Danfoss group companies. Danfoss and the Danfoss logo are trademarks of Danfoss A/S. All rights reserved.